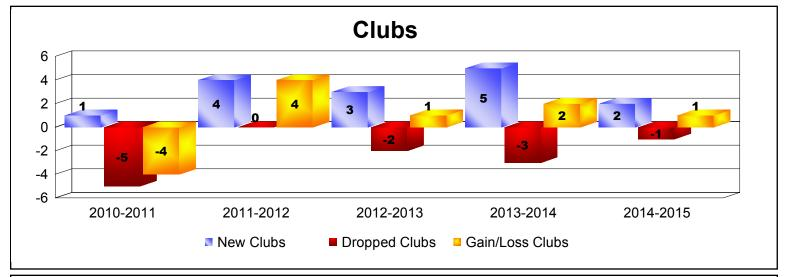
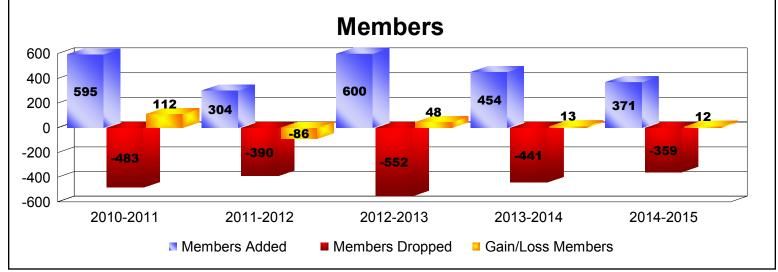
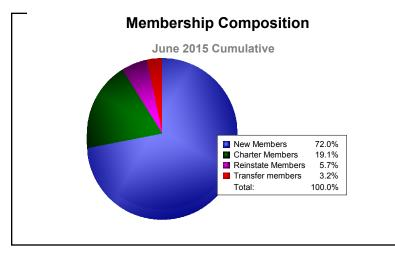
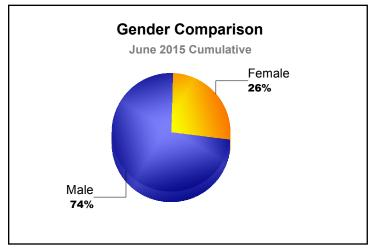
District 324B5 As of June 2015 Cumulative

Year	New Clubs	Dropped Clubs	Gain/ Loss Clubs	New Members	Charter Members	Reinstate Members	Transfer Members	Total Member Added	Total Members Dropped	Gain/ Loss Members
2010-2011	1	-5	-4	476	23	72	24	595	-483	112
2011-2012	4	0	4	174	104	24	2	304	-390	-86
2012-2013	3	-2	1	311	66	220	3	600	-552	48
2013-2014	5	-3	2	230	155	65	4	454	-441	13
2014-2015	2	-1	1	267	71	21	12	371	-359	12
Average	3	-2	1	292	84	80	9	465	-445	20









MBR0065 Page 1 of 1 7/23/2015 9:10:34AM